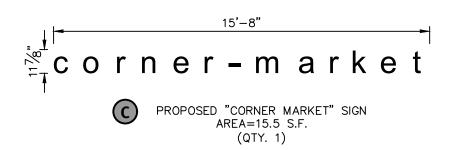
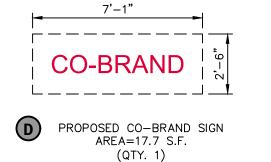







SIGN IS MADE UP OF INDIVIDUAL LETTERS.

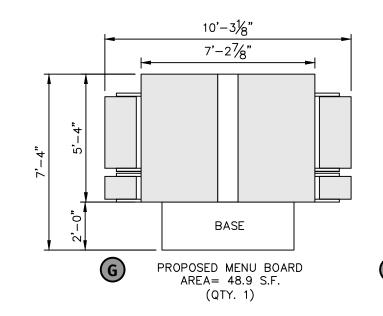


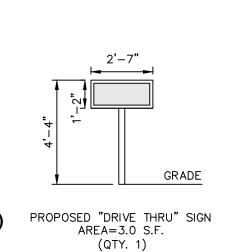


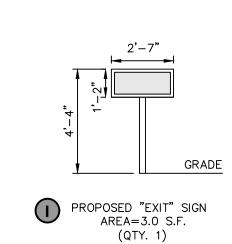
NOTE: TENANT SIGN/BASE TO BE PER CO-BRAND SPECIFICATIONS

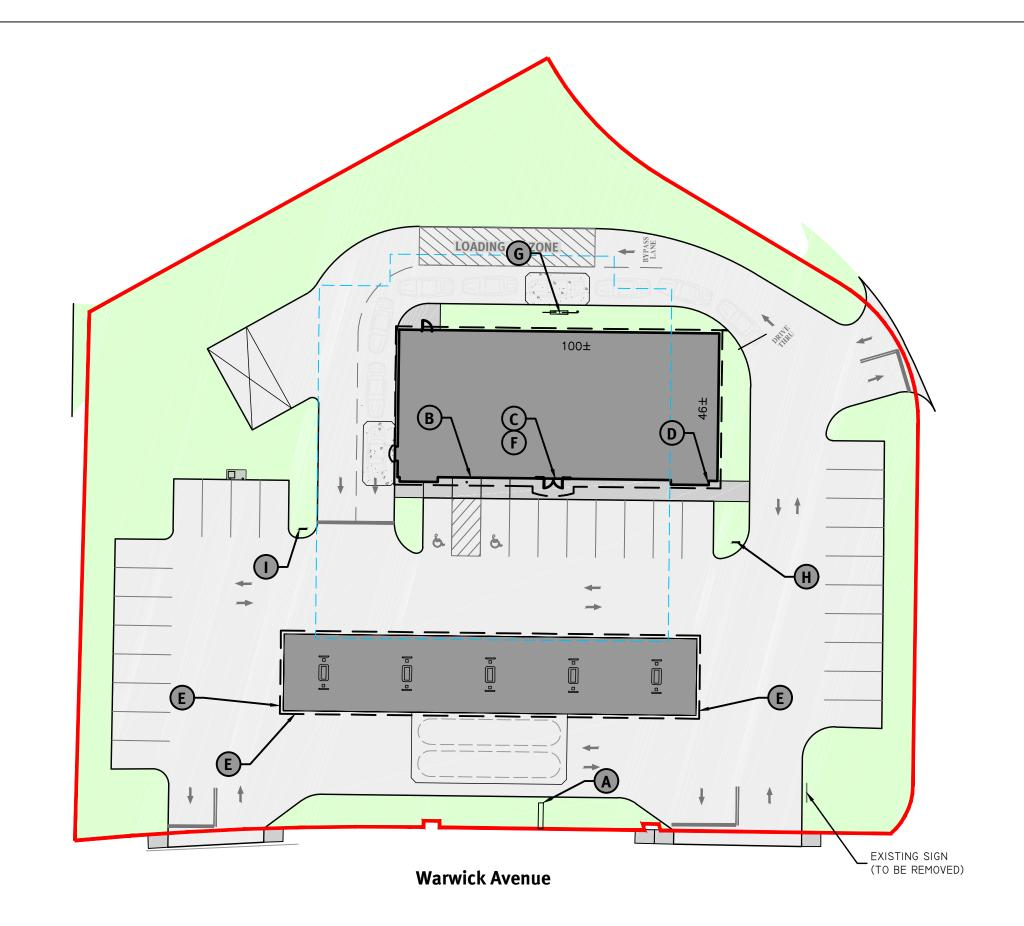












Site Plan
SCALE: 1"=30"

TYPE	ALLOWED PER ORDINANCE	CALCULATION	PROVIDED	SIGN REFERENCE	
CANOPY	2 PER 1 FOOT OF BUILDING FRONTAGE	100' * 2 = 200 SF	46.5 SF	E	
FREESTANDING	80 PER SIDE, NOT TO EXCEED 160 SF	N/A	43.1 SF	А	
	MAX HEIGHT OF 15'	N/A	7.36'	A	
	MIN SIGN SETBACK OF 10'	N/A	0'	A	
WALL	2 PER 1 FOOT OF BUILDING FRONTAGE	100' * 2 = 200 SF	118.2'	B, C, D	
DIRECTIONAL	NO SPECIFIC REQUIREMENT			F, G, H, I	

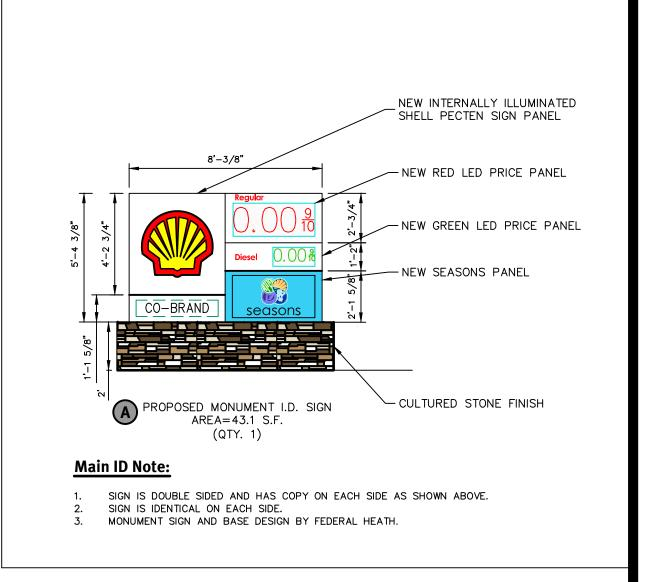
Sign Ordinance Analysis

MARK	DESCRIPTION	SIZE	AREA (SF)	QUAN.	SIZE (SF)	ILLUMINATION	REMARKS	TYPE
		F	REESTANDING	SIGNS				
A	I.D. SIGN	8'-3/8" X 5'-4 3/4"	43.1	1	43.1	INT	NEW	GROUND
·		TOTAL PROPOSED FREEST	TANDING SIGNA	.GE: 43.1	S.F.	·		
			WALL SIGN	S				
B	"SEASONS" SIGN	24'-3¼" X 3'-6"	85.0	1	85.0	INT	NEW	WALL
(C)	"CORNER MARKET" SIGN	15'-8" X 0'-117"	15.5	1	15.5	EXT	NEW	WALL
D	CO-BRAND SIGN	7'-1" X 2'-6"	17.7	1	17.7	INT	NEW	WALL
E	CANOPY SIGN	3'-11 ¹ / ₄ X 3'-11 ¹ / ₄	15.5	3	46.5	INT	NEW	WALL
		TOTAL PROPOSED WA	LL SIGNAGE:	16	64.7 S.F.			
F	"WELCOME"	4'-3" X 0'-6"	2.1	1	2.1	INT	NEW	WALL
G	MENU BOARD	5'-4" X 10'-3 ¹ 8"	48.9	1	48.9	INT	NEW	GROUND
H	DRIVE-THRU SIGN	1'-2" X 2'-7"	3.0	1	3.0	INT	NEW	GROUND
1	EXIT SIGN	1'-2" X 2'-7"	3.0	1	3.0	INT	NEW	GROUND
		TOTAL PROPOSED DIR	ECTIONAL SIGN	IAGE:	57.0 S.F.			•

Proposed Sign Schedule

Sign Scope of Work Note:

- . ALL SIGNAGE SHOWN ON THIS SHEET FOR REFERENCE ONLY.
 . INSTALLATION OF SIGN COMPONENTS AND SIGN MATERIALS PROVIDED BY OWNER.
- 3. FOOTINGS AND POWER SUPPLY BY CONTRACTOR.
- 4. ALL SIGNS AND ANCILLARY SIGNAGE/BRANDING ITEMS TO BE PROVIDED AND DIRECTED BY COLBEA ENTERPRISES.
 5. CANOPY FOOTINGS WILL BE DESIGNED BY CANOPY SUPPLIER IN ACCORDANCE WITH ALL APPLICABLE CODES AND DESIGN STANDARDS. CANOPY FOOTINGS WILL BE PLACED BY GC IN STRICT CONFORMANCE TO FOOTING DESIGN, INCLUDING EXCAVATION, FORMING, ANCHOR BOLTS, STEEL PLACEMENT, DEWATERING, CONCRETE PLACEMENT, ETC.



Signage Plan & Elevations

Seasons Corner Market

2055 Warwick Avenue Warwick, Rhode Island

Prepared by:



Scale: Not to Scale

SHEET 3 OF 3